

# Index

Snoeks double cabins
Double cabin Essentia
Double cabin Edition
Double cabin Sportive
Accessories
Program and Dimensions
Specifications and options
Test drive



# **Double** cabin

ultimate solution for work and leisure

By fitting a second seat row with an integrated partition wall it is possible to convert your closed panel van into a double cabin at all times. The perfect solution for the combined transport of people and material.

### Safe, comfortable and efficient.

Obviously the double cabin applies to the highest European safety standards. All seats are provided with 3-Point inertia-reel safety belts and tiltable and in height adjustable head restraints.

The separation wall is designed to meet the BS/ISO 27956 standard for load shifting protection.

Also the design plays an important role when developing a double cabin. The fine designed partition wall separates load and passenger compartment completely.

### **Snoeks** double cabins

core values

### Design

We want end users to experience vehicles with our modifications as if the end result was built in its entirety by the factory. Snoeks products are fully aligned with the design of the vehicle. The structure and colour of materials applied, such as fabrics and plastic parts, perfectly match with those originally used.

### Safety

Snoeks ensures all products meet the latest legislation for Light Commercial Vehicles. All our seats are equipped with tested and approved 3-point seat belts and adjustable headrests. Our partition walls offer occupants certified protection against shifting cargo.

### Comfort

Snoeks has decades of experience in developing and constructing car seats where quality, safety, design and seating comfort maximize the comfort experience of consumers. These ergonomic car seats adequately support the occupants' body. With many optional features like ISOFIX, arm rests and sliding seats you can further increase your comfort.





### **Functionality**

The double cabin is the optimal and attractive combination for the efficient transport of both persons and cargo. Unique is the loading space created under the rear seats which can be utilized for transporting "longer" cargo. To further enhance the functionality Snoeks offers options such as convenient storage pockets, USB ports and LED spots.

### **Fitability**

Snoeks modifications are designed for a specific car model and are therefore fully compatible. We aim to match the high finishing level of the car manufacturer. We attach our products as much as possible to connection points already available in the vehicle. All these efforts enable us to modify vehicles with a minimum of work hours needed.





4 Snoeks double cabins







# Double cabin

### essentia

With the Essentia double cabin, safety and functionality come first. This double cabin can accommodate up to six people while still providing a cargo area in which you easily transport all the necessary materials and tools needed for a six crew project.

All seating positions are equipped with European approved 3-Point inertia-reel safety belts. The 3-seater contoured bench is covered with cloth as the front seats.

The combination of a comfortable 3-seater bench and durable materials make the double cabin ready for intensive use.


- 1) Head restraints adjustable in height and tilting
- 2) 3-Point inertia-reel safety belt on all seats
- 3) Step-in cover plastic, black
- 4) Additional load space under the bulkhead
- 5) Tooled ABS-plastic headlining, covered in cloth











# **Double** cabin

edition

Comfort and functionality can be mentioned in one breath when describing the Edition variant. Up to six persons can travel safely and comfortable with the 3-seater bench. The foldable bench seats with arm rests allow you to also store items underneath the seats.

With the combination of a comfortable 3-seater bench and sustainable materials your double cabin is ready for intensive use.

- 1) 3-Seater bench with two folding seats
- 2) ISOFIX on outer seats
- 3) 12V connection in bench cover
- 4) Step-in cover plastic, black
- 5) Tooled ABS-plastic headlining, covered in cloth







### **Double** cabin

sportive

The Sportive variant is designed for those who sets high demands on their double cabin. The 3 individually adjustable seats with armrests create the maximum comfort and with the 12V adapter in the bench frame you effortlessly charge mobile devices.


The fine and luxurious finishing of the double cabin perfectly fits with the original design of the vehicle. It makes you almost forget that it is a commercial vehicle.

The Sportive double cabin is often used by selfemployed who strive for the best for both work and leisure.

- 1) 3 adjustable seats with two armrests
- 2) 12V connection in bench cover
- 3) Storage pockets in side cover
- 4) Roll-up sun blinds left and right
- 5) Two speakers in headlining



The second secon







# Accessories

complete your vehicle

Each Snoeks double cabin comes with a very rich standard equipment. With our wide range of accessories you can tune the double cabin of your choice even further to your individual wishes.

On this page you will find just a few of the most popular accessories. For all possibilities see chapter "Specifications and options" or ask your commercial vehicle dealer for details.

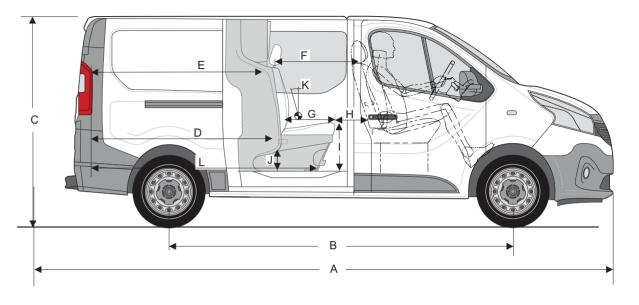
- 1) Roofpacker, aluminium
- 2) Lashing channels
- 3) Load floor Professional with Quick fix system
- 4) Glasslook panels
- 5) Wheel Arch Covers and ABS-tooled

# **Program** and Dimensions

		L1 + L2	
SLIDING DOOR			
Sliding door right	•	•	•
Sliding door left	_	-	-
Sliding door left and right	•	•	•
WINDOWS			
Factory fitted windows	•	•	•
No factory fitted windows	•	•	•
OTHER			
Co-driver's seat		•	•
Co-driver's bench	•	•	•
ROOF HEIGHT			
H1		•	•
H2	-	•	•

- Available
- Not available

Please check above configurations to determine availability.



	Α	В	С	D*	**		G	Н			K	L
L1	4998	3098	1971	1560	1370	920	470	315	420	220	21°	2000
L2	5398	3498	1971	1960	1770	920	470	315	420	220	21°	2400

All dimensions are in millimeters

- Measured at 230 mm height Measured at 750 mm height

14 Program and Dimensions Program and Dimensions 15

# **Specifications** and options

	Essentia	Edition	Sportive
ABS PARTITION WALL WITH INTEGRATED SAFETY WINDOW			
Bench cover without storage pocket, additional load space under the bulkhead	•	-	-
Bench cover with storage pocket and 12V connection, additional load space under the bulkhead	-	•	-
Bench cover with storage pocket. 12V connection and luxury step-in light, additional load space under the bulkhead	-	-	•
SEATING			
3-Seater contoured bench	•	-	-
3-Seater bench with two folding seats with storage pocket (position 2 and 3), two armrests and ISOFIX on the outer seats	-	•	-
3 adjustable seats with two armrests and ISOFIX on the outer seats	-	-	•
Covered with cloth as front seats Tricess Blue		•	-
Covered with cloth as front seats Connect Black	-	0	•
Cushion set leather, 1st and 2nd seating row	-	0	0
Head restraints adjustable in height and tilting		•	•
3-Point inertia-reel safety belt on all seating positions		•	•
FLOOR			
Floor grey and step-in cover plastic 2nd seat row		-	-
Floor black and step-in cover plastic 2nd seat row	-	•	•
Floor before 2nd seat row, covered with carpet mat	0	0	0
Floor before 1st seat row, covered with carpet mat	0	0	0
SIDE-WALL FINISHING			
Right sliding door finished with lower ABS panel		•	•
Right sliding door finished with upper ABS panel	-	-	•
Off-side finished with lower cover in tooled ABS-plastic, incl. storage pockets		•	•
Off-side finished with upper cover in tooled ABS-plastic*	-	-	•
Roll-up sun blinds left and right		-	•

	Essentia	Edition	Sportive
HEADLINING			
Tooled ABS-plastic headlining, covered in cloth as front headlining		•	•
LED spots with on/off switch (3 pieces)		-	•
Two speakers in headlining		-	-
WINDOWS			
Window(s) left and / or right, tinted, non-opening	0	0	0
Windows left and right, privacy glass	0	0	О
Panels glasslook, left and right	0	0	0
LOAD AREA FINISHING			
Load floor Professional (10 mm, 100% beech wood) with Quick fix system, anthracite	0	0	0
Side finishing Basic (4 mm, HDF), grey	0	0	О
Side finishing Professional (4 mm, plywood), grey	0	0	0
Lashing channels with adjustable lock studs	0	0	0
Wheel Arch Covers, ABS-tooled and sound isolating, grey	0	0	0
Safety grill on rear doors / tailgate	0	0	О
ROOFRACK			
Roofpacker, aluminum, incl. ladder roll and spoiler	0	0	0

- Standard
- Not available
- Ontion
- ▲ Extra price (depending on base vehicle)
- \* Not available for base vehicles with double sliding doors

### Remarks

The Quick fix system is a way of fixing the load floor while the original lashing eyes can still be used. When not in use they will be covered with plastic covers.

Specifications and options

# Test drive

experience the convenience

A test drive is the best way to choose the Snoeks double cabin that suits you best. Experience the convenience, efficiency and comfort of the Opel Vivaro with double cabin.

An appointment for a test drive is quickly made. On the website www.opel.com you will find the nearest Opel commercial vehicle dealer.



All rights reserved. Under the copyright laws, this content may not be copied, in whole or in part, without the written consent of Snoeks Automotive.

Snoeks Automotive reserves the right to change or improve its products and to make changes in the content of this brochure without obligation to notify any person or organization of such changes or improvements.

Please visit www.snoeksautomotive.com for current updates and supplemental information concerning the use of this product

Snoeks Automotive B.V. Haverstraat 19 NL-2150AE Nieuw-Vennep The Netherlands

info@snoeksautomotive.com www.snoeksautomotive.com

